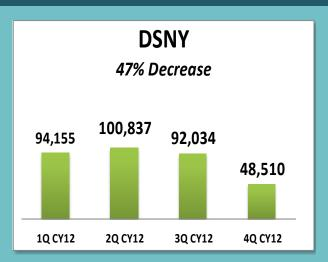
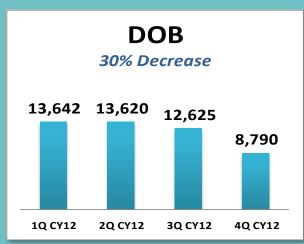


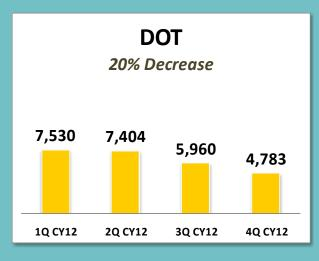


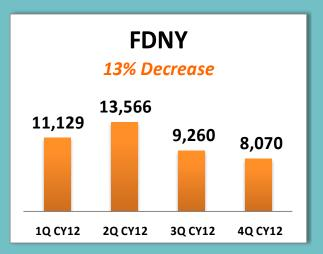
**Quarterly Review for Board Members**(4Q CY2012)

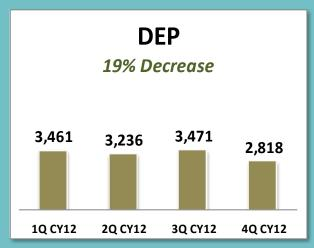
### Violations Received by ECB 4Q CY2012

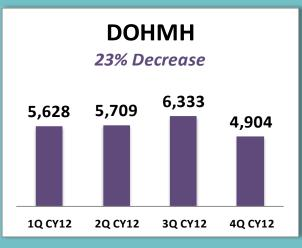






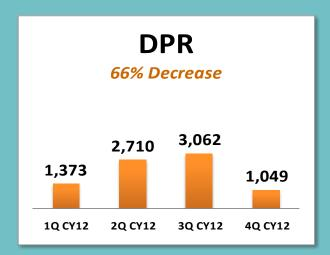


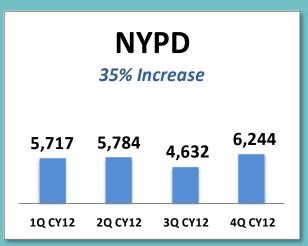


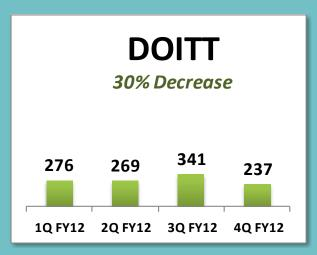


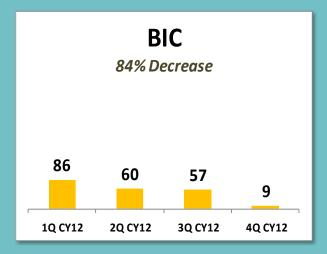
\*1Q CY2012 (Jan-Mar 2012); 2Q CY2012 (Apr-Jun 2012); 3Q CY2012 (Jul-Sept 2012); 4Q CY2012 (Oct-Dec 2012) % = 3Q CY2012 vs 4Q CY2012

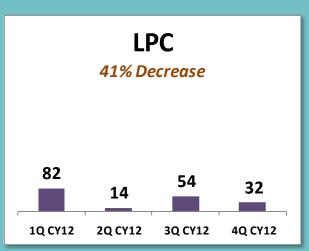
### Violations Received by ECB 4Q CY2012











\*1Q CY2012 (Jan-Mar 2012); 2Q CY2012 (Apr-Jun 2012); 3Q CY2012 (Jul-Sept 2012); 4Q CY2012 (Oct-Dec 2012) % = 3Q CY2012 vs 4Q CY2012

### Violations Received by ECB Quarterly Comparisons

Violations Received	4Q CY2011 (Oct, Nov & Dec 2011)	4Q CY2012 (Oct, Nov & Dec 2012)
DSNY	85,181	48,510
DOB	13,879	8,790
FDNY	9,232	8,070
NYPD	5,428	6,244
ронмн	6,598	4,904
DOT	7,195	4,783
DEP	3,071	2,818
DPR	1,997	1,049
DOITT	309	237
LPC	46	32
BIC	89	9
DCA	0	0
Agency Code Missing	80	51
Misc	62	51
Total	133,167	85,548

### Total Violations Heard Quarterly Comparisons

Agency	4Q CY2011 (Oct, Nov & Dec 2011)	4Q CY2012 (Oct, Nov & Dec 2012)
DSNY	16,260	18,987
DOB	15,429	10,329
FDNY	3,763	3,603
DOHMH	3,533	3,159
DEP	2,581	2,716
NYPD	3,733	2,573
DOT	2,487	2,196
DPR	682	651
DOITT	496	213
LPC	14	28
BIC	23	18
DCA	0	0
Agency Code Missing or Invalid	42	18
Misc	597	614
TOTAL	49,640	45,105

# Decisions Rendered Quarterly Comparisons

Agency	4Q CY2011 (Oct, Nov & Dec 2011)	4Q CY2012 (Oct, Nov & Dec 2012)
DSNY	21,414	12,927
DOB	9,544	5,967
FDNY	2,918	2,887
DOHMH	2,852	2,791
NYPD	2,859	2,136
DEP	1,702	1,513
DOT	1,594	1,465
DPR	609	534
DOITT	231	82
LPC	11	15
BIC	13	11
DCA	0	0
Agency Code Missing or Invalid	41	24
Misc	31	34
Total	43,819	30,386

### Hearing to Decision

(Elapsed Time from Last Hearing to Decision Date) 4Q CY2012

	1Q CY2012 (Jan-Mar 2012)	2Q CY2012 (Apr-Jun 2012)	3Q CY2012 (Jul-Sept 2012)	4Q CY2012 (Oct-Dec 2012)
< 3 mo	99.33%	99.94%	99.86%	99.91%
3 to 6 mo	0.45%	0.04%	0.08%	0.07%
6 to 12 mo	0.04%	0.01%	0.01%	0.01%
> 12 mo	0.18%	0.01%	0.04%	0.01%

	4Q CY2011 (Oct-Dec 2011)	4Q CY2012 (Oct-Dec 2012)
< 3 mo	99.53%	99.91%
3 to 6 mo	0.40%	0.07%
6 to 12 mo	0.01%	0.01%
> 12 mo	0.06%	0.01%

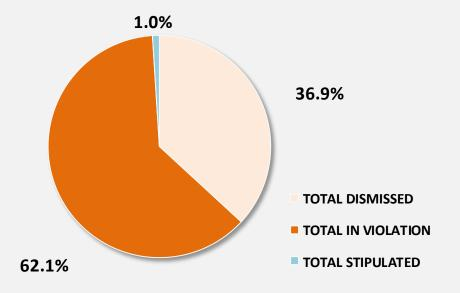
### Decisions Rendered after Hearings 4Q CY2011 vs 4Q CY2012

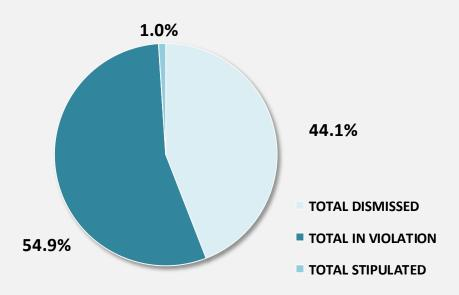
+Q C12011 V3 +Q C12012

(In Violation/Dismissed/Stipulated)

	4Q CY2011 (Oct, Nov & Dec 2011)
DISMISSED	16,152
IN VIOLATION	27,231
STIPULATED	436
TOTAL	43,819

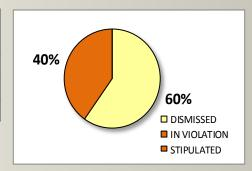
	4Q CY2012 (Oct, Nov & Dec 2012)
DISMISSED	13,398
IN VIOLATION	16,674
STIPULATED	314
TOTAL	30,386



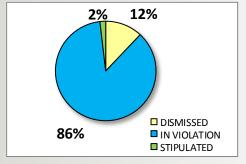


## Decisions Rendered after Hearings (By Agency – 4Q CY2012)

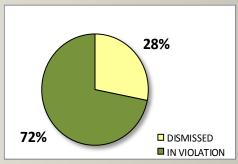
DSNY	4Q CY2012
DISMISSED	7,737
IN VIOLATION	5,190
TOTAL	12,927



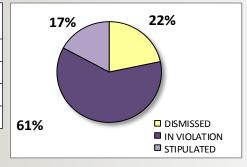
	4Q
FDNY	CY2012
DISMISSED	349
IN VIOLATION	2,484
STIPULATED	54
TOTAL	2,887



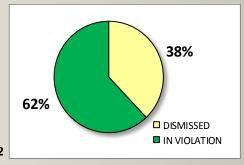
	4Q
DOB	CY2012
DISMISSED	1,679
IN VIOLATION	4,286
STIPULATED	2
TOTAL	5,967



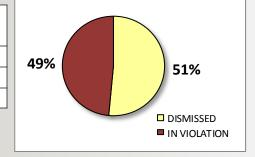
DEP	4Q CY2012
DISMISSED	328
IN VIOLATION	927
STIPULATED	258
TOTAL	1,513



DOT	4Q CY2012
DISMISSED	556
IN VIOLATION	909
TOTAL	1,465



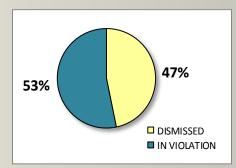
	4Q
NYPD	CY2012
DISMISSED	1,100
IN VIOLATION	1,036
TOTAL	2,136



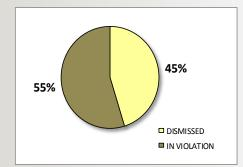
\*October, November and December 2012

## Decisions Rendered after Hearings (By Agency – 4Q CY2012)

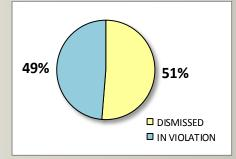
DOHMH	4Q CY2012
DISMISSED	1,304
IN VIOLATION	1,487
TOTAL	2,791



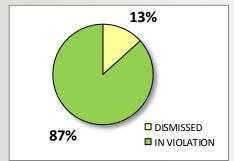
BIC	4Q CY2012
DISMISSED	5
IN VIOLATION	6
TOTAL	11



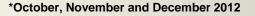
DPR	4Q CY2012
DISMISSED	274
IN VIOLATION	260
TOTAL	534

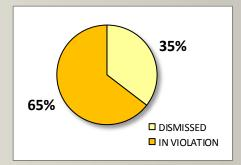


LPC	4Q CY2012
DISMISSED	2
IN VIOLATION	13
TOTAL	15



DOITT	4Q CY2012
DISMISSED	29
IN VIOLATION	53
TOTAL	82





## Most Commonly Issued Violations By Agency (4Q CY2012)

#### DOT

FAILURE TO COMPLY WITH THE TERMS AND CONDITIONS OF DOT PERMITS

FAILURE TO PERMANENTLY RESTORE CUT WITHIN REQUIRED TIME

USE/OPENING OF STREET W/O PERMIT

#### **DOB**

UNLAWFUL ACTS.FAILURE TO COMPLY WITH AN ORDER OF THE COMMISSIONER

FAIL MAINTAIN BLDG IN COMPLIANT MANNER: SERVICE EQUIPMENT

**WORK WITHOUT A PERMIT** 

#### **NYPD**

IN BUS STOP, OR 10 FT. OF DRIVE, SUBWAY, CROSSWALK, ETC.

VENDING AT TIME/PLACE PROHIBITED

ITEMS NOT IN OR UNDER VEHICLE (EXCEPT WASTE CONTAINER)

#### **DSNY**

DIRTY SIDEWALK/DIRTY AREA

ILLEGAL PLACEMENT OF STICKERS OR DECALS ON PUBLIC OR PRIVATE PROPERTY

ILLEGAL POSTING OF HANDBILL/NOTICE

<sup>\*</sup>October, November and December 2012

## Most Commonly Issued Violations By Agency (4Q CY2012)

#### **DEP**

OPERATING EMISSION SOURCE WITH EXPIRED REGISTRATION

FAILED TO SUBMIT AN ANNUAL TEST REPORT FOR A BLACKFLOW PREVENTOR

FAILED TO INSTALL A BACKFLOW PREVENTER

#### **DOHMH**

FAIL TO ELIMINATE RODENT INFESTATION SHOWN BY ACTIVE RODENT SIGNS 1ST

FAIL TO ELIMINATE CONDITIONS CONDUCIVE TO RODENT-DEBRIS, VEGITATION 1ST

FAIL TO ELIMINATE CONDITIONS CONDUCIVE TO PESTS, GARBAGE CANS/SPILLAGE

#### **FDNY**

FIRE PROTECTION SYSTEMS

INSPECTION AND TESTING

POSTING OF PERMITS AND RECORD KEEPING

#### **LPC**

WORK W/O OR VIOL. OF CERT.OF APPROP/NO EFFCT(TYPE C)FLAG,SIGN,BANR,AWNG

WORK W/O OR VIOL.OF CERT.OF APPROP/NO EFFECT-ALT EXT ARCHIT FEAT.TYPEA

WORK W/O OR VIOL.OF CERT.OF APPROP/NO EFFECT(TYPE C)MISC.VIOLATION

\*October, November and December 2012

## Most Commonly Issued Violations By Agency (4Q CY2012)

#### DOITT

FAILURE TO PROVIDE WORKING PUBLIC PAY TELEPHONE & OPERATOR SERVICES

REQUIRED SIGN MISSING/IMPERMISSIBLE AS PER REQUIREMENTS OF SUBSECTION

INSTALL/OPERATE/MAINTAIN PUBLIC PAY TEL. IN VIOLATION OF PERMIT TERMS

#### **DPR**

FAILURE TO COMPLY WITH DIRECTIVES OF OFFICER/PARK EMPLOYEE

UNLEASHED OR UNCONTROLLED ANIMALS IN PARK

FAILURE TO COMPLY WITH PEDICAB RESTRICTIONS

#### BIC\*\*

IDLING OF MOTOR VEHICLE ENGINE OVER THREE MINUTES (DIESEL FUEL)

<sup>\*</sup>October, November and December 2012

<sup>\*\*</sup>All 9 BIC cases had the same infraction code.

# Appealed Violations by Issuing Agency (4Q CY2012)

	# of
Agency	Violations
DSNY	1,121
DOB	320
FDNY	133
DPR	90
DOHMH	65
DOT	30
DEP	29
NYPD	25
DOITT	6
Misc Agencies	1
Total	1,820

\*October, November and December 2012

# Defaults (4Q CY2012)

Total # of Defaults (Oct, Nov and Dec 2012) =

53,621

Issuing Agency	# of Defaults 4Q CY2012	% out of Total Defaults
DSNY	37,816	70.52%
DOHMH	3,284	6.12%
DOB	3,223	6.01%